



Holy Cross Explorers

38 Things to Do Before You Leave Key Stage 1 Young Explorers







Name:





Our school Mission Statement plays an important part in our hope and expectations for the children.

I can be the best I can be...

Welcome to your book of

38 Things to do Before You Leave Key Stage 1 - Young Explorers
In the book, you will find many different activities for you to complete
over the course of the year, all of which will help you to build your
resilience, confidence and independence.

They will also help you know how to keep physically and mentally healthy at each stage of your education. The activities include many different ways to do this, for example, through sport, creativity and volunteering. At the top of each page, you will find the activity that you need to complete. The rest of the page is for you to show your evidence of how and what you did. This may be photographs, drawings, letters or a piece of writing - how you choose to evidence it is up to you! When you have completed an activity, bring your book into school for your teacher to sign and date.

At the end of the year, if you have completed all of your activities you will receive an award that you can be very proud of. The award will be presented to you in a special assembly (your family will be invited too!) Remember, take pride in this book as it will show how hard you have worked to demonstrate what an independent, confident person you are becoming. Take your time but most of all...enjoy completing them.







Contents

- 1. Use a knife and fork
- 2. Eat something you have grown
- 3. Join the library
- 4. Roll down a hill
- 5. Play a ball game
- 6. Play a board game
- 7. Try a new food
- 8. Feed the ducks
- 9. Go on a bug hunt
- 10. Jump in a puddle
- 11. Write your full name
- 12. Buy a stamp and post a letter
- 13. Learn your date of birth
- 14. Write a list and go shopping
- 15. Make a sandwich
- 16. Learn your address
- 17. Build a den
- 18. Go fruit picking
- 19. Learn a phrase in a different language
- 20. Learn a card game
- 21. Have a teddy bears picnic
- 22. Go crabbing
- 23. Bake a cake
- 24. Grow a plant
- 25. Build a sandcastle
- 26. Learn a story off by heart
- 27. Perform a song
- 28. Go on a bus
- 29. Make a paper aeroplane
- 30. Read a story under a tree
- 31. Run through fallen leaves
- 32. Play hide and seek
- 33. Make a card
- 34. Fly a kite
- 35. Create a family portrait
- 36. Paint with your fingers
- 37. Use chopsticks
- 38. Create a poster for staying safe in the sun





1. Use a knife and fork







2. Eat something you have grown







3. Join the library







4. Roll down a hill







5. Play a ball game







6. Play a board game







7. Try a new food







8. Feed the ducks







9. Go on a bug hunt








10. Jump in a puddle







11. Write your full name







12. Buy a stamp and post a letter







13. Learn your date of birth







14. Write a list and go shopping







15. Make a sandwich







16. Learn your address







17. Build a den







18. Go fruit picking







19. Learn a phrase in a different language







20. Learn a card game








21. Have a teddy bears picnic







22. Go crabbing







23. Bake a cake







24. Grow a plant








25. Build a sandcastle







26. Learn a story off by heart







27. Perform a song







28. Go on a bus







29. Make a paper aeroplane







30. Read a story under a tree







31. Run through fallen leaves







32. Play hide and seek







33. Make a card







34. Fly a kite







35. Create a family portrait







36. Paint with your fingers







37. Use chopsticks







38. Create a poster for staying safe in the sun

